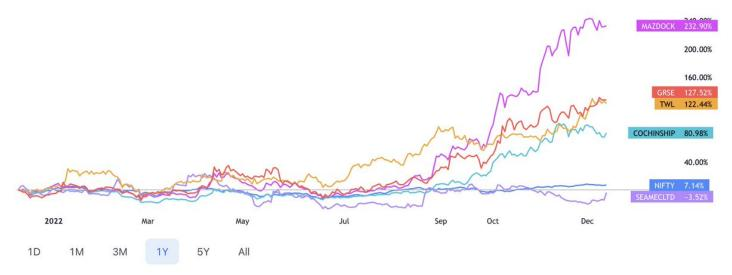
Twitter Thread by Nitin R



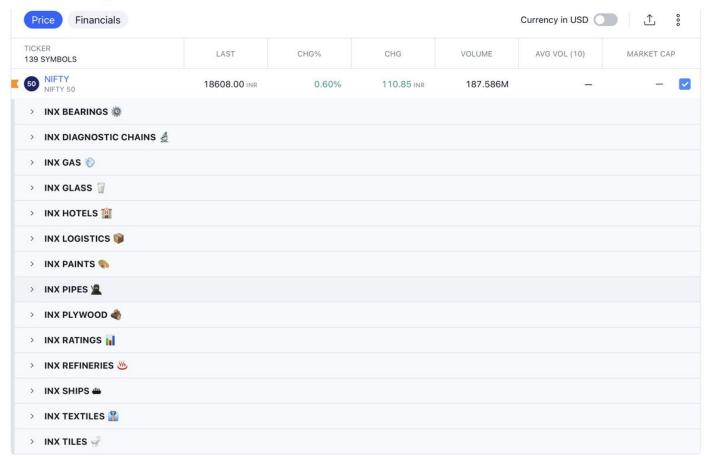


Here's how to use Tradingview to quickly compare multiple symbols from a particular sector among themselves, & with the index■



I've made a Tradingview watchlist of some sectors which do not find a place in any particular sectoral index. This list currently has 138 NSE stocks plus NIFTY. You can add more. (List is a work-in-progress, & by no means complete.)



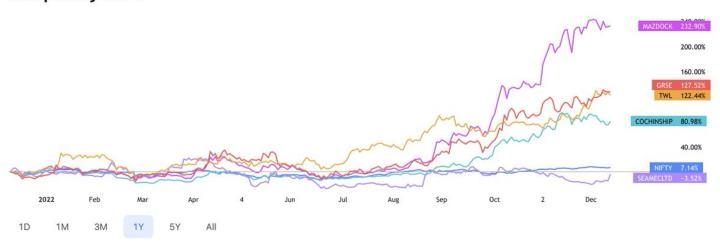


You can select the index & names from a particular sector, & compare their price movements. One can visually eyeball outperforming names in that sector.

e.g. Ship-building MAZDOCK has given a 232% return in past 1 year, as against 7% for NIFTY:

| ~ | INX SHIPS # | | | | | | | |
|------------|--------------------------------------|-------------|--------|------------|----------|----------|-------------|---|
| (@ | COCHINSHIP COCHIN SHIPYARD LTD | 630.80 INR | 3.56% | 21.70 INR | 2.773M | 1.989M | 80.161B INR | |
| (4) | GRSE GARDEN REACH SHIPB | 536.60 INR | -0.09% | -0.50 INR | 958.844K | 1.546M | 61.492B INR | ~ |
| (\$) | SEAMECLTD SEAMEC LTD | 1087.25 INR | 12.48% | 120.60 INR | 109.647K | 27.128K | 24.48B INR | ~ |
| @ | TWL TITAGARH WAGONS | 201.20 INR | -1.69% | -3.45 INR | 668.819K | 632.774K | 24.488B INR | ~ |
| 0 | MAZDOCK MAZAGON DOCK SHIPBUIL LTD | 887.35 INR | 0.47% | 4.15 INR | 2.386M | 4.222M | 177.98 INR | ~ |
| > | INX TEXTILES 🌋 | | | | | | | |
| > | INX TILES 🚽 | | | | | | | |

Compare symbols



Here is the watchlist. Save it to your Tradingview & enjoy! ■

https://t.co/CH3cbdiMcw