BUZZ CHRONICLES > STOCKEDGE Saved by @AchuthArora See On Twitter

Twitter Thread by StockEdge





Our motto with StockEdge has always been to make YOU independent when it comes to stock analytics & research.

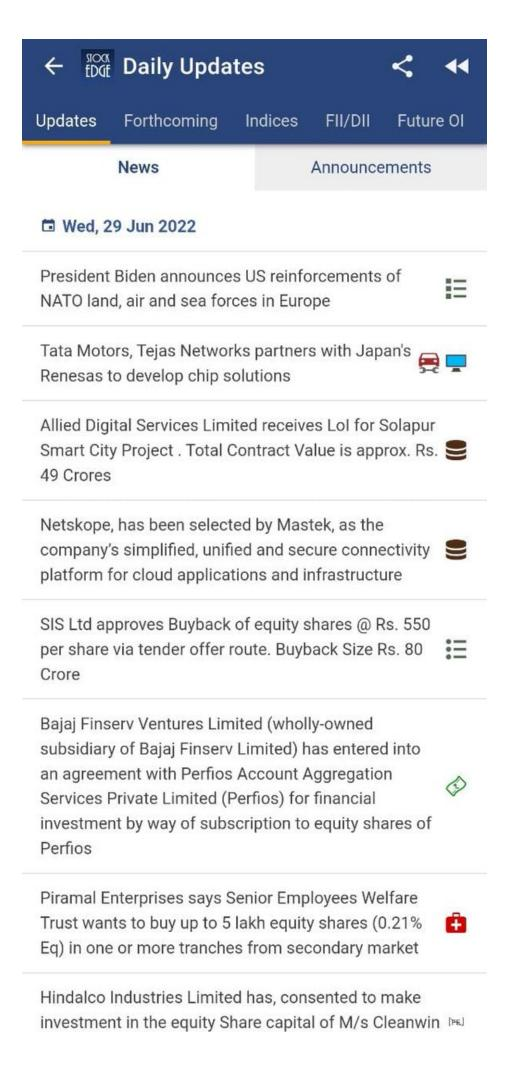
To help all traders & #investors, we have kept a huge part of our app free. Download -https://t.co/bRMG8VNkxN

■Here's a thread on our FREE features that you must try

Daily Updates:

To be an active participant one needs to be real-time updated with all the key news, #Announcements & all kinds of bulk, block & insider deals happening on a daily basis.

Thereby, StockEdge brings all these crucial #Data points under this one section.



Scans:

StockEdge comes with more than 100+ free scans. By clicking on any #stock, a technical chart relating to that stock will appear, showing you the direction of the stock's price movement.

As a result, you can determine the #trend, and then take trades accordingly.



< •

Scans for 28 Jun 2022

Price Scans

Monitor significant price movements, patterns/ breaching of threshold.

Volume And Delivery Scans

Monitor highly Traded & Delivered stocks.

Technicals Scans

Get scans when technical conditions are met for all NSE & BSE stocks.

Fundamental Scans

Identify Companies based on various fundamental parameters.

Futures Scans

Monitor exceptional Open Interest changes and identify Future Positions.

Options Scans

Monitor major Option OI changes.

\bigcirc

Candlestick Scans

Explore formation of Candlestick patterns in all NSE & BSE stocks.

Fundamental:

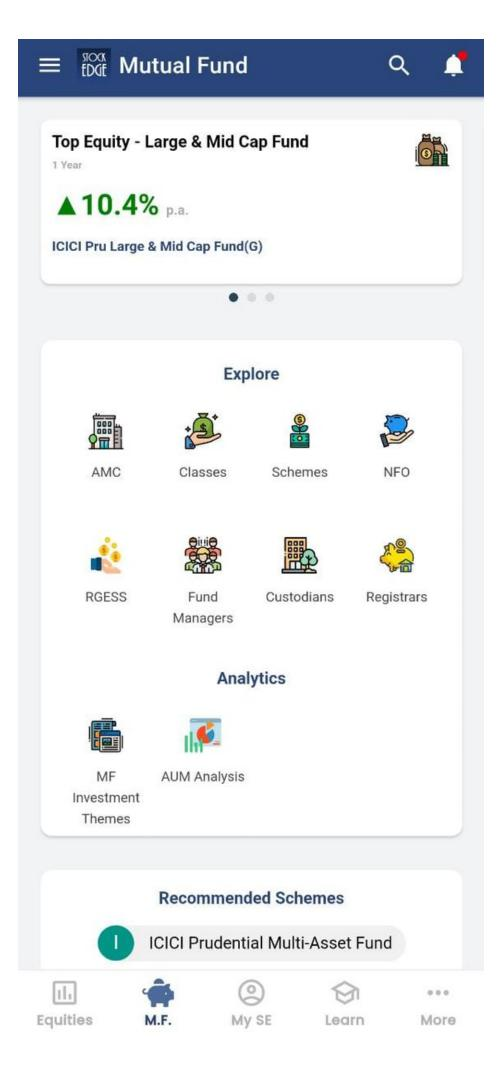
To invest in a company, it's vital for the investors to know about the fundamentals of the #company.

A full report, including profit & loss, cash flow, balance sheet, quarterly results, ratios, deliveries & holdings can be viewed in one click for 9 years of data.

← foct MRF Ltd.		☆ <	••	
pdates Technicals	Fundamental	Financials	Shareho	
Overview	Results	Rati	os	
Overview	Show Profile		Profile	
Sector	Automo	Automobile & Ancillaries 🚍		
Industry		Tyres & Allied 😵		
Website htt		http://www.mrftyres.com		
Financial Indicators		Consolidated Standalone		
Market Cap		30,270.25 Cr.		
Earnings per share (EPS) Trailing Twelve Months Ending 2022-03		1,577.97		
Price-Earning Ratio (PE) Trailing Twelve Months Ending 2022-03		45.23		
Industry PE Trailing Twelve Months Ending 2022-03		38.27		
Book Value / Share Trailing Twelve Months Ending 2022-03		33,084.83		
Price to Book Value Calculated using Price: 71372.85		2.16		
Dividend Yield Period Ending 2021-03		0.21		
No. of Shares Subscribed (4,241,143 Shares)		0.42 Cr.		
Face Value			10	

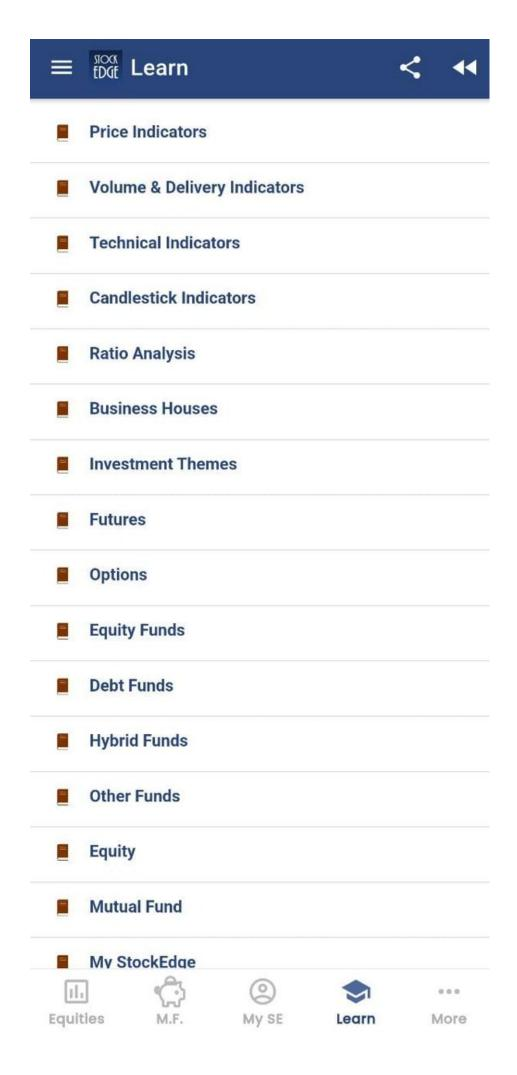
Mutual Fund Data:

StockEdge provides its users a #MutualFund section which provides each and every data point required for researching and analyzing different schemes at ease with categorised and well-designed structures.



Learning:

StockEdge provides a #learning section wherein different app tutorials, videos and courses will guide you to understand technicals & fundamentals in the app and enhance your understanding of varied #market concepts.



My StockEdge:

The #Software features areas specifically designed to allow you to personalize it so that you can easily make your own trading selections.

This will help you to establish your own watchlist and stay up to date on your stock's movements in minutes.

With 2+ million App downloads, 2.5 million verified users & a 4.3 rating, <u>@mystockedge</u> is now the highest-rated finance app in this category in India.

To take control of your #Investment decisions today, download StockEdge app now.

Link: https://t.co/pUrYt5vwTf