# Twitter Thread by **StockEdge**

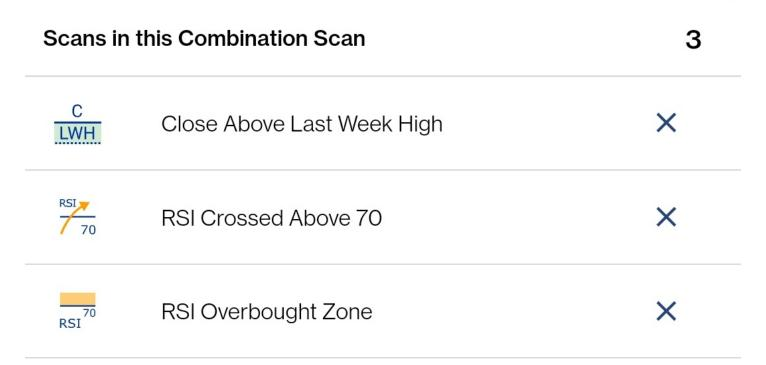




One of our users submitted a special Scan:

A THREAD(■)....(1/7)

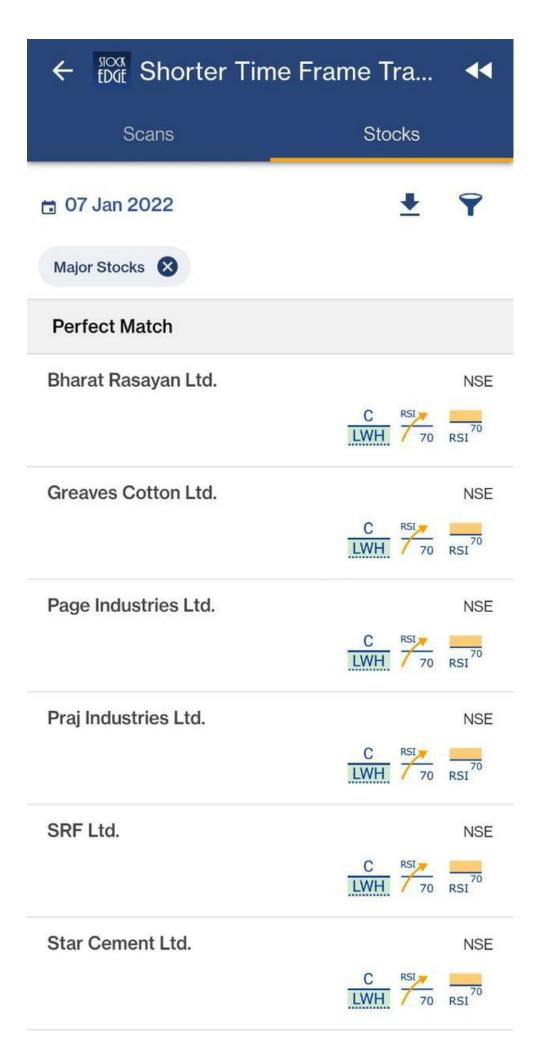




### Add Scan

This Combo scan tries to filter stocks based on strong momentum for short term trades

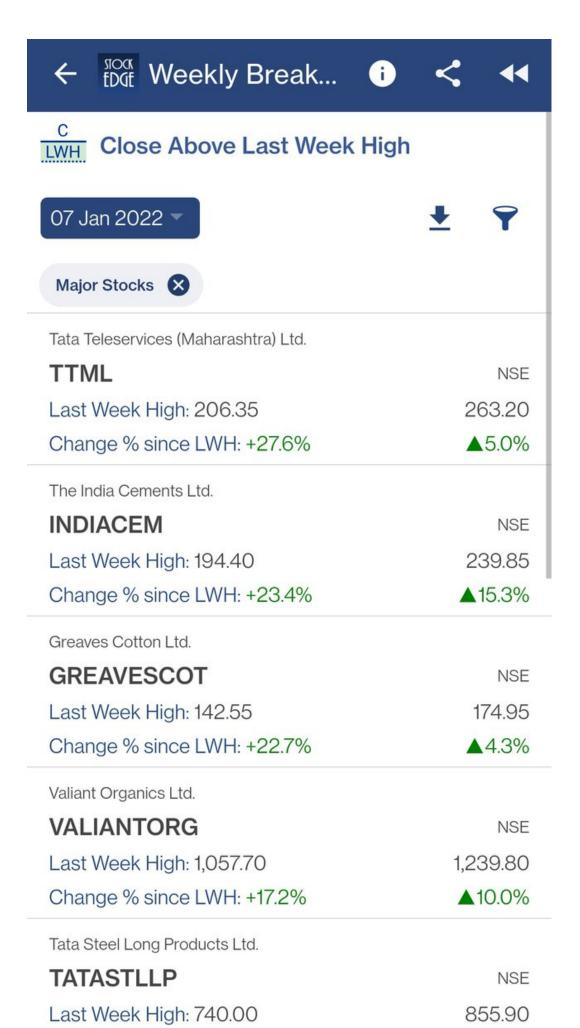
(2/7)



The first scan used here is Close Above Last Week High

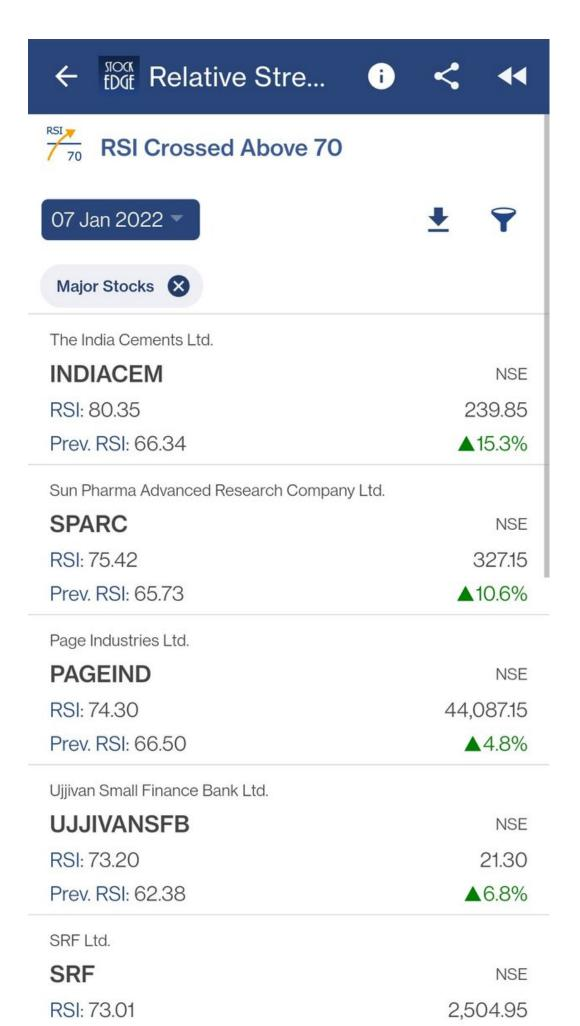
#### https://t.co/ehv5ke8sxc

(3/7)



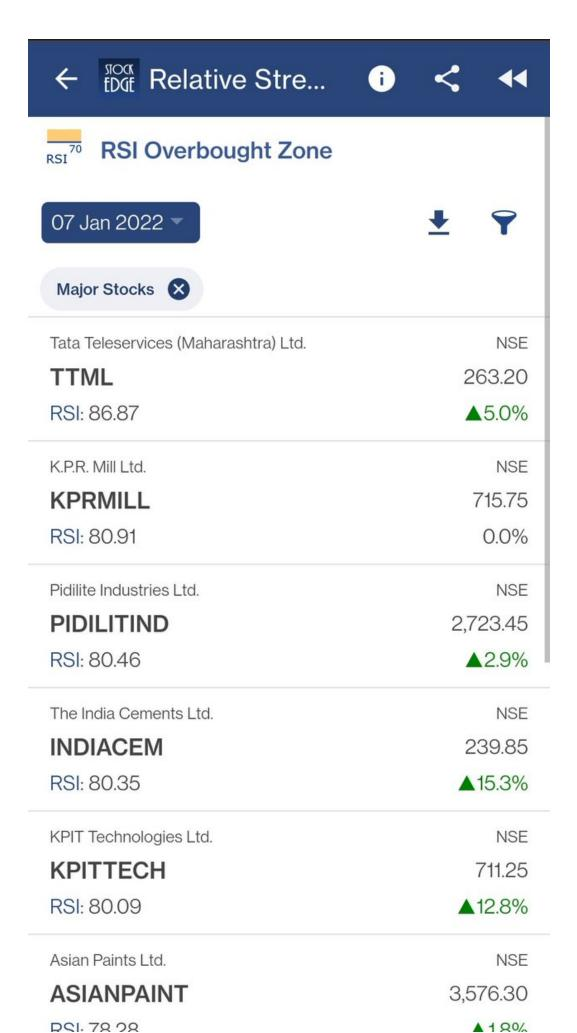
The Second Scan in the combo is RSI Crossed above 70 <a href="https://t.co/q4NpyFYuBD">https://t.co/q4NpyFYuBD</a>

(4/7)



The Third Scan used here is RSI Overbought Zone <a href="https://t.co/5uZxwnLAUD">https://t.co/5uZxwnLAUD</a>

(5/7)



With StockEdge, you can make your combination scans to filter out the strongest stocks based on your preferences.

Whether you are #Swing, #Positional, or an #Intraday trader, we have Scans for all types of #Trading!  $\underline{\text{https://t.co/7YtBscFcXb}}$ 

(6/7)







#### Scans for 07 Jan 2022



#### **Price Scans**



Monitor significant price movements, patterns/ breaching of threshold.



## **Volume And Delivery Scans**



Monitor highly Traded & Delivered stocks.



### **Technicals Scans**



Get scans when technical conditions are met for all NSE & BSE stocks.



### **Fundamental Scans**



Identify Companies based on various fundamental parameters.



#### **Futures Scans**



Monitor exceptional Open Interest changes and identify Future Positions.



## **Options Scans**



Monitor major Option OI changes.



#### **Candlestick Scans**



Explore formation of Candlestick patterns in all NSE & BSE stocks.

Subscribe to our Premium Plan at a 20% discount using code PREMIUM20! (7/7)

