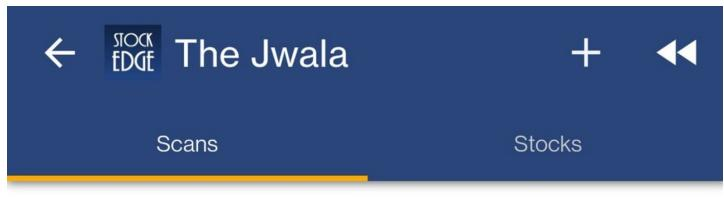
Twitter Thread by **StockEdge**

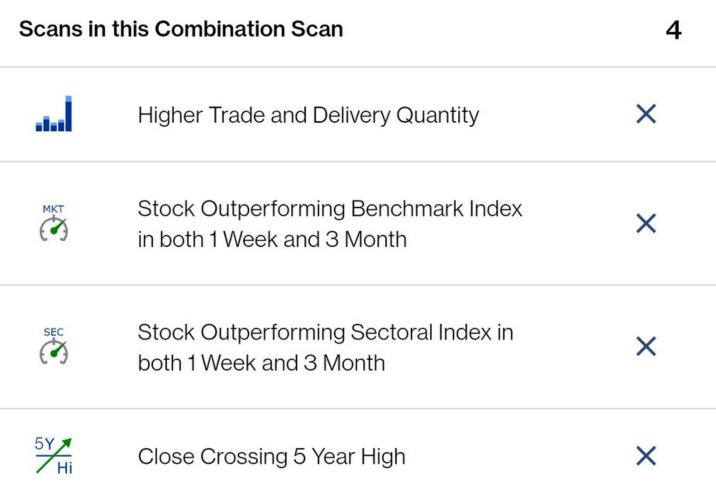




#StockEdge Presents: The Jwala : A Special Combination Scan!

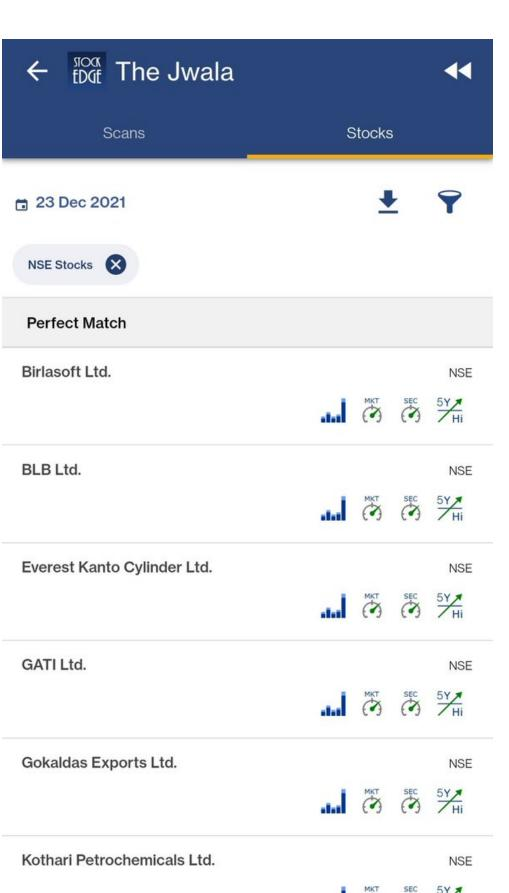
■...






Add Scan

This combination scan identifies stocks that are outperforming Benchmark Indices & Sectoral Indices in 1 week as well as 3 months time frame which has given multi-year breakout, with higher trade and delivery quantity.





MKT SEC 5Y/Hi

Some of the scans use in the combination include

Higher Trade and Delivery Quantity: https://t.co/EL5Qei0mnp



Higher Trade and Delivery Quantity

23 Dec 2021 🔻





Major Stocks X



Zydus Wellness Ltd.

ZYDUSWELL

Delv Qty: 49,972 8.2x

Avg Delv Qty: 6,060

Traded Qty: 55,374 4.8x

Avg Traded Qty: 11,520

Close: 1,889.30 (▲0.9%)

Capri Global Capital Ltd.

CGCL

Delv Qty: 75,432 7.9x

Avg Delv Qty: 9,555

Traded Qty: 258,953 1.7x

Avg Traded Qty: 151,254

Close: 529.25 (▼1.3%)

MMTC Ltd.

MMTC

Delv Qty: 3,798,434 7.3x

Avg Delv Qty: 517,571

Traded Qty: 24,749,338 13.5x

Avg Traded Qty: 1,839,733

Close: 47.00 (A9.8%)

The Great Eastern Shipping Company Ltd.

GESHIP

Delv Qty: 700,156 6.8x

Avg Delv Qty: 103,544

The second scan used here is

Stock Outperforming Benchmark Index In Both 1 Week And 3 Month: https://t.co/pcMzVXMbdO











Stock Outperforming Benchmark Index in both 1 Week and 3 Month

23 Dec 2021 V





NSE

Major Stocks

MINDAIND



Minda Industries Ltd.

1,167.40

1W (Outperformed by 13.4%) **▲12.4%**

3M (Outperformed by 63.4%) ▲59.2%

NIFTY 50 17,072.60

1W **▼**1.0%

ЗМ **V**4.2%

Suzlon Energy Ltd. NSE

SUZLON 7.75

1W (Outperformed by 11.0%) ▲9.9%

3M (Outperformed by 26.3%) ▲22.1%

NIFTY 50 17,072.60

1W **▼**1.0%

ЗМ **V**4.2%

Hinduja Global Solutions Ltd. NSE

HGS 3,368.55

1W (Outperformed by 9.6%) ▲8.6%

3M (Outperformed by 21.7%) ▲17.5%

NIFTY 50 17,072.60

1W ▼1.0%

The third scan used here is

Stock Outperforming Sectoral Index In Both 1 Week And 3 Month: https://t.co/ajJ8jlatdo











Stock Outperforming Sectoral Index in both 1 Week and 3 Month

23 Dec 2021 🔻





Major Stocks



Minda Industries Ltd.

NSE

MINDAIND

1,167.40

1W (Outperformed by 14.4%)

▲12.4%

3M (Outperformed by 55.8%)

▲59.2%

NIFTY AUTO

10,731.05

1W

V2.0%

ЗМ

▲3.5%

Suzlon Energy Ltd.

NSE

SUZLON

7.75

1W (Outperformed by 11.5%)

▲9.9%

3M (Outperformed by 24.0%)

▲22.1%

NIFTY INFRA

4,925.05

1W

▼1.6%

ЗМ

▼1.9%

Esab India Ltd.

NSE

ESABINDIA

3,114.50

1W (Outperformed by 9.7%)

▲8.1%

3M (Outperformed by 43.1%)

▲41.2%

NIFTY INFRA

4,925.05

1W

▼1.6%

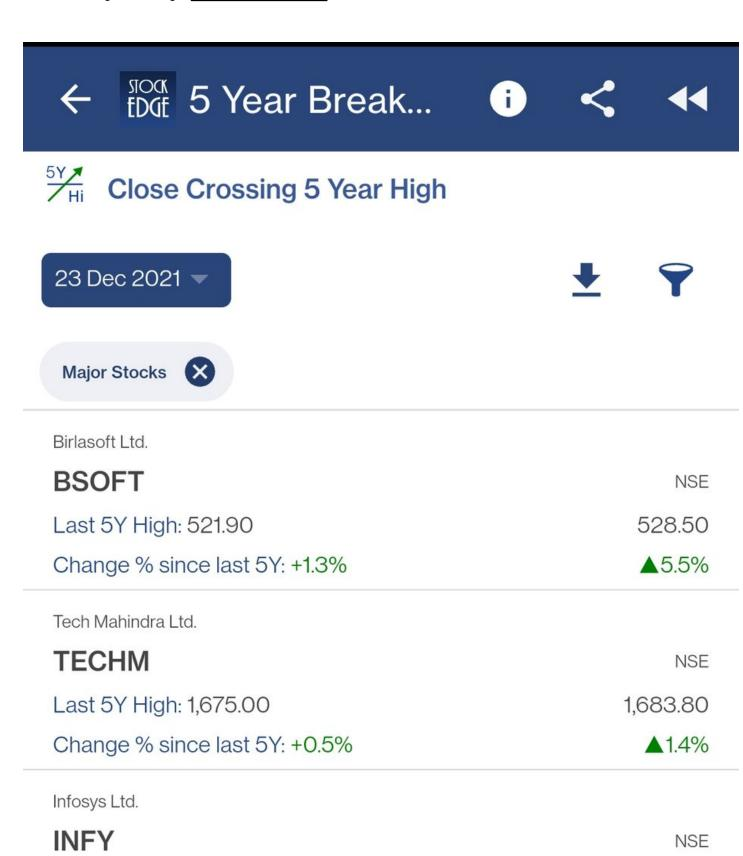
3M

V100/

Close Crossing 5 Year High: https://t.co/dsTdFVaLrV

Last 5Y High: 1,848.00

Change % since last 5Y: +0.5%



1,857.60

▲1.8%

This Combo scan was submitted by one of our users, who was able to generate handsome returns using this combo.

What's your favourite combo scan? Share with us!

To make such combinations yourself subscribe to StockEdge Premium: https://t.co/22PqX2Oxs4

Use Coupon Code JINGLE36 For 36% Off!

